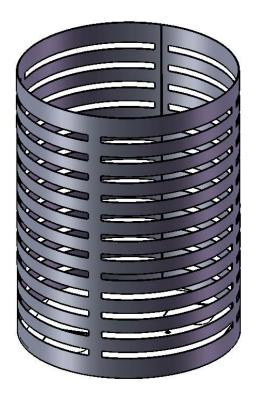


FurnitureLeisure.comPoolFurnitureSupply.comPicnicFurniture.comPicnicTableSupplier.comParkTables.comUBrace.com

1-800-213-2401 | sales@furniturelsiesure.com



Model # TR32HORZ

PRODUCT SPECIFICATIONS

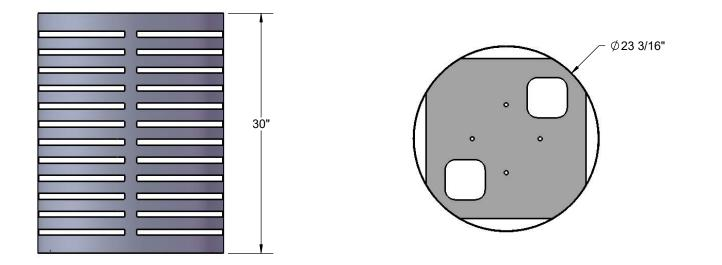
TR32HORZ 32 GALLON TRASH RECEPTACLE

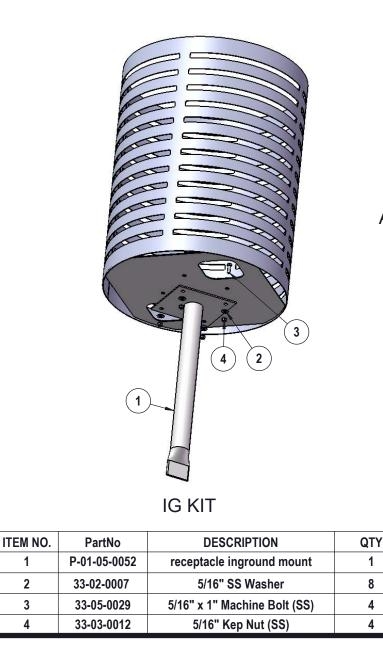
Receptacle Coating: Oven fused functionalized polyethylene copolymer-based thermoplastic. Fluidized bed coating application with superior mechanical performance, impact resistance and UV-stability.

Material: Sides are fabricated with 14 gauge sheet steel, with laser cut design. Bottom plate fabricated from 11 gauge sheet steel laser cut for a precision fit. All seam are MIG welded after rolling.

Receptacle Dimensions: 23-1/4" diameter x 30" high x 32 gallon capacity.

Hardware: Attachment hardware and mounting kit not included (7/16" diameter holes provided in receptacle for mounting).





1

8

4

4

INGROUND MOUNT FOR TRASH RECEPTACLE

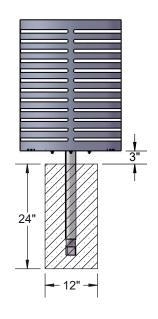
Frame: 2- 3/8" O.D. x 12 gauge pre-galvanized structural steel tubing. Receptacle mounting plates are 7 gauge x 8" x 8" steel plate with 4 holes.

Frame Coating: Electrostatic powder coated application oven cured.

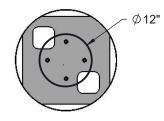
Hardware: All stainless steel hardware fasteners. (Included).

Dimensions: Overall dimension is 24 1/4" x 8" x 8".

Attach the In Ground Kit to the PR-32 as shown using specified hardware.



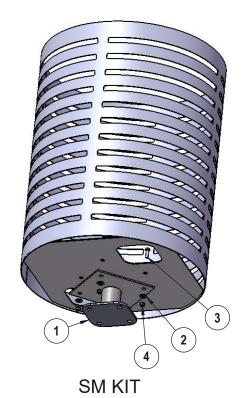
Estimated Required Concrete: 5 - 50lb Bags of Concrete Mix



1

2

3



SURFACE MOUNT FOR TRASH RECEPTACLE

Frame: 2- 3/8" O.D. x 12 gauge pre-galvanized structural steel tubing. Receptacle mounting plates are 7 gauge x 8" x 8" steel plate with 4 holes. Surface mounting plates are $\frac{1}{4}$ " x 6" x 6" steel plate with 4 holes.

Frame Coating: Electrostatic powder coated application oven cured.

Hardware: All stainless steel hardware fasteners. (Included).

Dimensions: Overall dimension is 3-3/4" x 8" x 8".

Attach the Surface Mount KIT to the PR-32 as shown using specified hardware.

Recommended Surface Mount Hardware: 3/8" x 3-1/2" Concrete Expansion Anchor Bolts (Not Included)

| ITEM NO. | PartNo | DESCRIPTION | QTY |
|----------|--------------|------------------------------|-----|
| 1 | P-01-05-0053 | receptacle surface mount | 1 |
| 2 | 33-02-0007 | 5/16" SS Washer | 8 |
| 3 | 33-05-0029 | 5/16" x 1" Machine Bolt (SS) | 4 |
| 4 | 33-03-0012 | 5/16" Kep Nut (SS) | 4 |

LINER OPTION

<u>PL-32</u>

Heavy Duty Liner



